TransGraph







Research Consulting Technology

Agriculture

Metals

Energy

Dairy

Currency

Economy

Brands







Medium term outlook on Zinc

July 2017

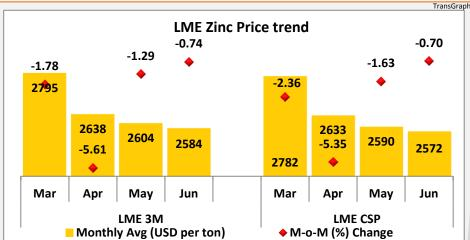


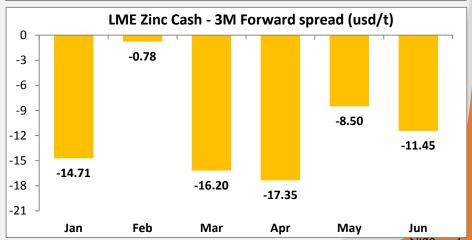




Market Recap

- LME Zinc traded higher in June supported by prevailing supply deficit and declining LME stocks.
- Other fundamental reasons behind the price direction
 - Weakness in US dollar
 - ILZSG data showing supply deficit in global market
 - Chinese concentrate imports witness fall in April and May
 - Better than expected Chinese economic data outcome suggest improved demand
 - LME stocks have fallen by around 12% in June leading to rise in prices





Zinc Market Analytics

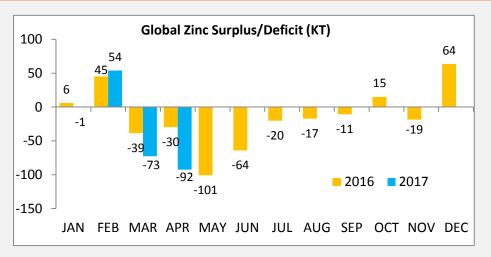






Despite rise in mine output, supply deficit still persists owing to better demand

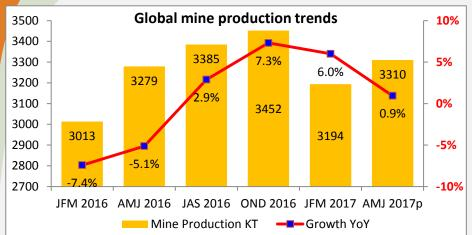
TransGraph

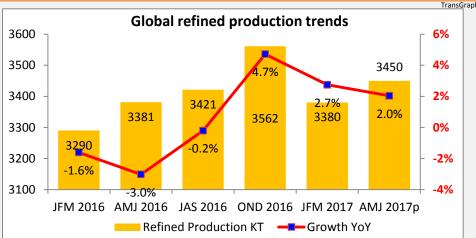


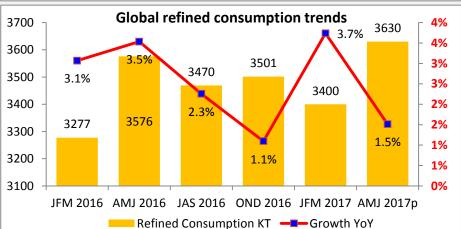
	Jan – Apr 2017	Jan – Apr 2016	Change (%)
Global Mine Production	4.269	3.978	7.32%
Global Refined Metal Production	4.494	4.423	1.61%
Global Refined Metal Usage	4.606	4.443	3.67%
Refined Zinc Balance	-0.112	-0.02	

^{*}All units in million tons, Source: ILZSG

Global refined metal demand witnesses rise despite a fall in Chinese demand

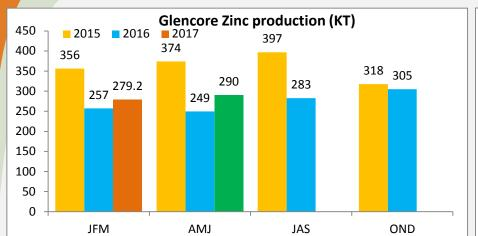


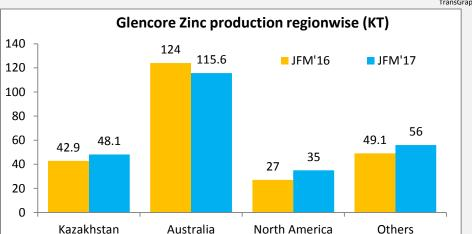




- Zinc mine production has risen due to higher output in China, Eritrea, India, Peru and Turkey.
- Refined metal production remained marginal as increases in France, India and Kazakhstan partially balanced by reductions in Canada, Peru and Korea.
- Despite a drop in China and Europe usage, refined metal demand has risen due to 42.9% recovery in usage of metal in the US.

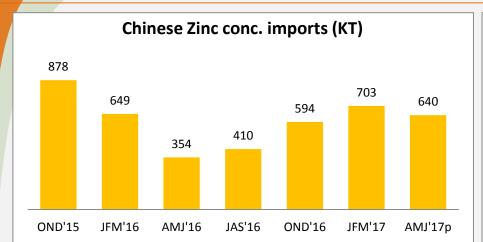
Glencore's Q1 mine output rises lower than expected due to weather impact

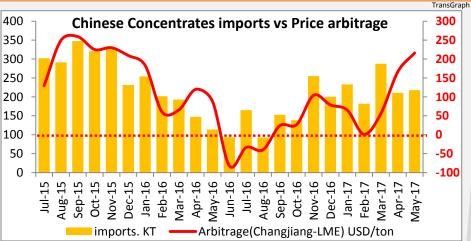




- Although Glencore Q1 mine production witnessed YoY compared to JFM'16, it remained lower compared to OND'16 due to some weather related impacts, including Cyclone Debbie in Australia, flooding in Peru and higher than average rainfall in the DRC and Hunter Valley.
- Mine production was up 9% YoY due to production rise in NA, SA and Kazakhstan. Glencore has also announced in its latest report that there are currently no plans to restart idled capacity in Australia and Peru.

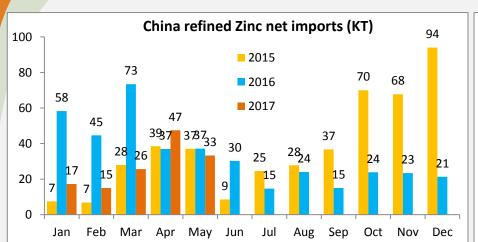
Chinese concentrate imports witness moderate rise in Q1

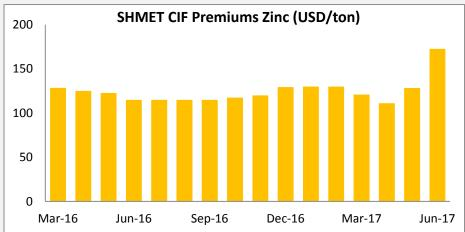




- Chinese concentrate imports seen rising in JFM as price parity remains supportive. However, the
 rise is lesser than expected amid mine closures in Australia and Ireland.
- With availability of concentrates likely to improve, TC/RC charges are expected to revive in the coming weeks further leading to import demand.

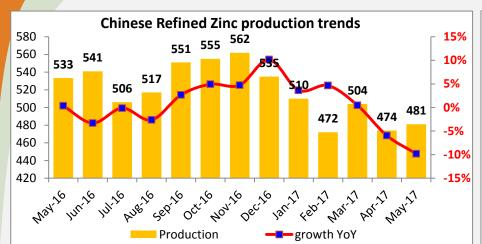
SHMET premiums rise to record high levels as inventories fall

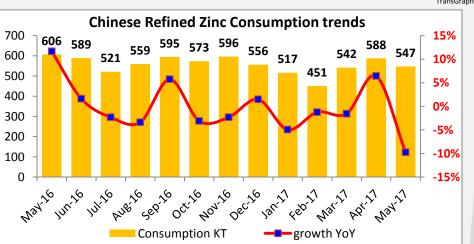




- Chinese refined zinc production witness fall in JFM'17 compared to last year due to fall in concentrate supplies following the closure of Australia's giant Century mine and Ireland's Lisheen mine in 2016 has started impacting the Chinese market. However, imports are seen rising over the last two months owing to higher supply.
- Also, with LME stocks decline leading to price rise, SHMET premiums have risen to record high levels of around USD 195 in June.

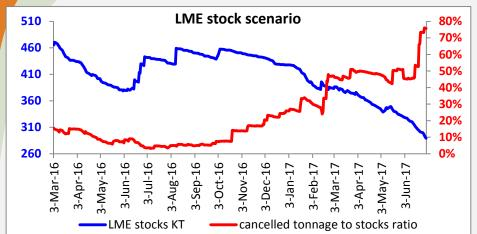
Chinese refined zinc production declines amid lower conc. supplies

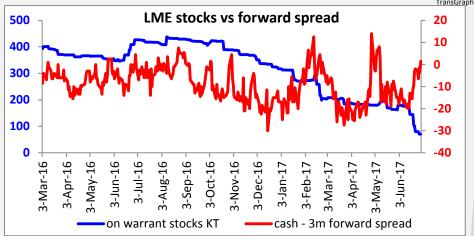




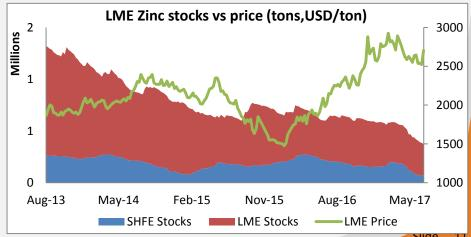
- Chinese refined supply has fallen YoY terms during much of 2016 due a fall in concentrates imports.
- Refined zinc production has fallen during April and May amid fall in conc. supplies after witnessing a rise in March.
- On the other hand, zinc consumption, after rising steadily over the past three months has fallen in May.

Stocks continue to decline narrowing the forward spread further

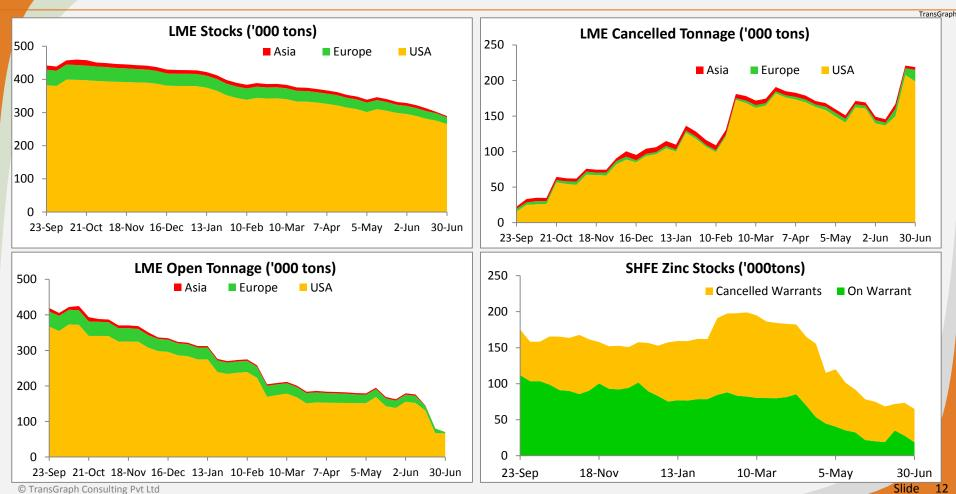




- LME inventory continued to fall with on warrant stock declining to around 70KT levels by the end of June. This has led to tightness in forward spread during June.
- While any further decline in on warrant stock shall support cash prices and tighten the spread, reversal in cancelled warrants may keep the contango intact in the forward spread.



Lower exchange inventory scenario leading to price rally in June



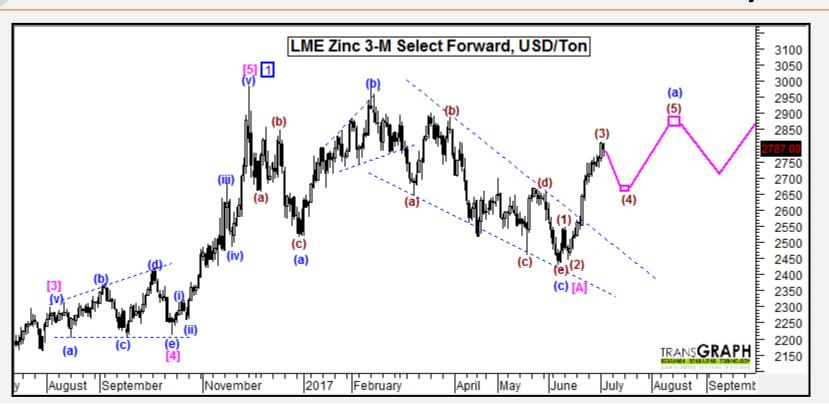
Technical Analysis







LME Zinc SELECT 3 – Month Forward Elliott wave analysis



LME Zinc 3 Month forward prices after placing Intermediate wave "A" at USD 2427 are unfolding in Intermediate Wave "B" since June'17. Prices are unfolding in an impulsive structure within minor wave "a" of Intermediate Wave "B" which is likely to show weakness towards USD 2650/2630 and turn higher towards USD 2900 ahead of turning lower again in coming 2 to 3 months.

Price outlook summary

TransGrap

Last Closing	Price outlook summary for next 2-3 months		
Commodity	(USD/ton) (as on July 04, 2017)	Range	Direction
LME Zinc 3- month forward	2787	2600 – 2900	Prices are likely to show weakness towards USD 2650/2600 and turn higher towards USD 2900 ahead of turning lower again in coming 2 to 3 month.

Note: Prices breaching below USD 2550 shall call for further extension of weakness towards prior swing low of USD 2427.





Thanking you for your attention.

Talk to us on: +91-40-46619999 Schedule an interaction:



Research Queries: services@transgraph.com

Sales: mktg@transgraph.com

TransRisk software: demo@transgraph.com

More info: <u>www.transgraph.com</u> | <u>www.transrisk.net</u>





TransGraph Consulting Private Limited

6C/A, Melange Towers, Sy.No.80-84, Hitech City, Hyderabad – 500081, India

LEGAL INFORMATION

This document is the whole property of TransGraph Consulting Private Limited, Hyderabad, India (hereafter "TransGraph").

The following acts are strictly prohibited:

Reproduction and/or forwarding for sale or any other uses

Posting on any communication medium

Transmittal via the Internet

Terms of usage

Upon receipt of this document either directly or indirectly, it is understood that the user will and must fully comply with the other terms and conditions of TransGraph. By accepting this document the user agrees to be bound by the foregoing limitations.

This publication is prepared by TransGraph and protected by copyright laws. Unless otherwise noted in the Service Agreement, the entire contents of this publication are copyrighted by TransGraph, and may not be reproduced, stored in another retrieval system, posted on any communication medium, or transmitted in any form or by any means without prior written consent of TransGraph. Unauthorized reproduction or distribution of this publication, or any portion of it, may result in severe civil and criminal penalties, and will be prosecuted to the maximum extent necessary to protect the rights of TransGraph.

The information and opinions contained in this report have been obtained from sources TransGraph believed to be reliable, but no representation or warranty, express or implied, is made that such information is accurate or complete and it should not be relied upon as such.

This report does not constitute a prospectus or other offering document or an offer or solicitation to buy or sell any assets (commodities, currencies, etc) or other investment. Information and opinions contained in the report are published for the assistance of recipients, but are not to be relied upon as authoritative or taken in substitution for the exercise of judgment by any recipient; they are subject to change without any notice and not intended to provide the sole basis of any evaluation of the instruments discussed herein. Any views expressed reflect the current views of the analysts, which do not necessarily correspond to the opinions of TransGraph or its affiliates. Opinions expressed may differ from views set out in other documents, including research, published by TransGraph.

Any reference to past performance should not be taken as an indication of future performance. No member in the public related to TransGraph accepts any liability whatsoever for any direct or consequential loss arising from any use of material contained in this report.

Analyst Certification

Each analyst responsible for the preparation of this report certifies that (i) all views expressed in this report accurately reflect the analyst's views about any and all of the factors and assets (commodities, currencies, etc) named in this report, and (ii) no part of the analyst's compensation is directly or indirectly, related to the execution of the specific recommendations or views expressed herein.

Copyright © TransGraph Consulting Private Limited, Hyderabad, India.